



Final Presentation

Team Bumblebee Spring 2020



Presentation Overview

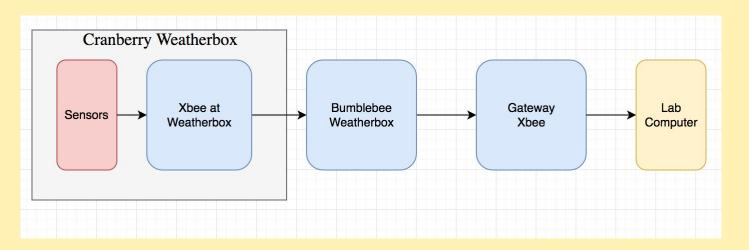
- Background and Motivation
- Team Progress
- Block Diagrams
- PCB Layouts
- Networking of XBee
- Problems We Encountered
- Bill of Materials
- Final Status
- Future Work
- Questions





Background and Motivation

Bumblebee is the second generation communications module designed to relay meteorological data collected by the other weatherboxes





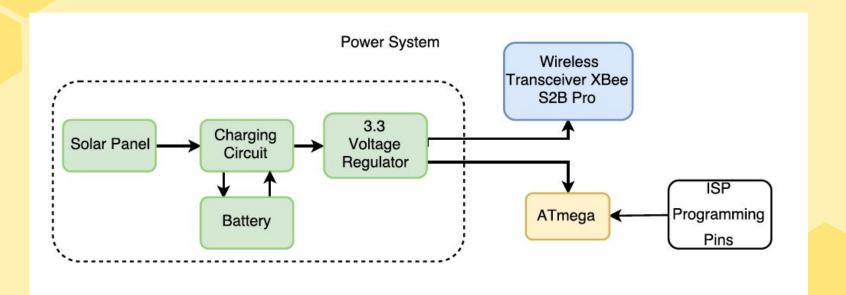
Team Progress

- Rebuilt Bare Bumblebee board
 - Range Testing
- Fabricated and ordered v4.0 and v4.1
 - Populated and programmed (blink) v4.0
 - Received v4.1, but still need to pick up
- Range Testing Documentation on Wiki
- Research on XBee Networking
 - One-to-Many, Many-to-One,

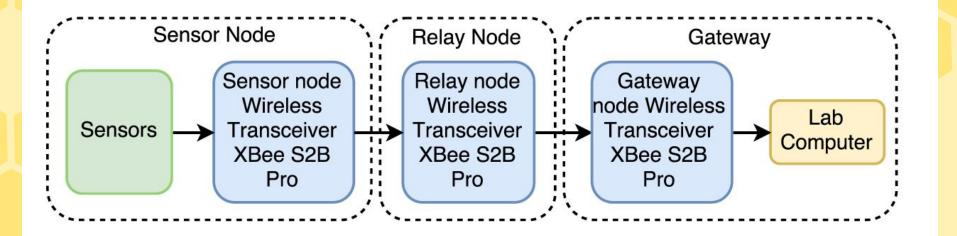




Block Diagram - Power

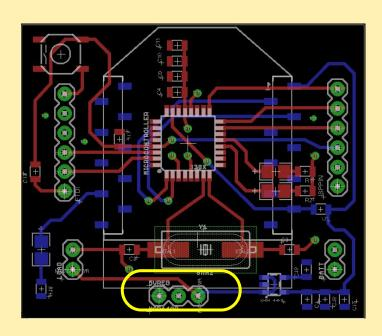


Block Diagram - Signal/Communication

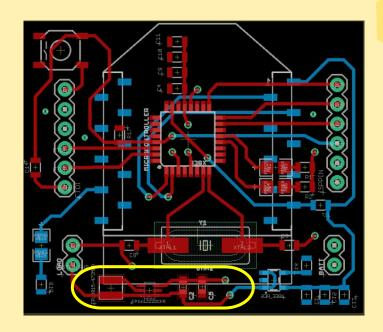




PCB Layouts



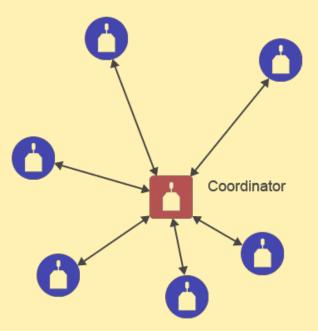
Ver 4.0: 5V Step Up Breakout board



Ver 4.1: 5V regulator SMD (TPS61222DCKR)

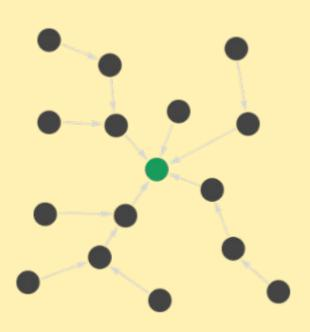
One-to-Many Routing

- Also known as point-to-multipoint communication
- A module can communicate with one or multiple devices on the network
- Coordinator: central node
- End nodes: remote node



Network Topology called Star

Many-to-One Routing



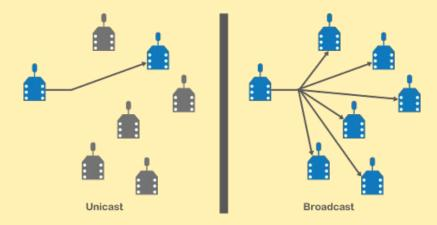
- Multiple nodes need to communicate with a <u>single node</u> that performs some centralized function
 - Referred to as collector or concentrator
 - Can have multiple data collector

Broadcast Transmission

AR Many-to-One Route Broadcast Time

AR Values:

- 1. $0 \rightarrow \text{enabled}$
 - Sends many-to-one broadcast
- 2. $FF \rightarrow disabled$



x 10 sec



Problems Encountered

- COVID-19
 - Put an unexpected hold on the progress of our project
- Tried to range test with v4.0 but Xbees couldn't detect each other
- Rx and Tx declaration in code
- Trace for switch chipped off (again)



Bill of Materials

Items Ordered	Quantity	Price (\$)
2mm 10pin Xbee Socket-SMD	15	14.25
2.2uF 0805 Capacitors	10	3.83
3.3V IC Regulator Linear	10	8.90
Version 4.0 PCB from Seeed	10	4.90
Version 4.1 PCB from OSHPark	3	13.10
		Tatal, ¢44.00

Total: \$44.98



Final Status

- Designed and fabricated 2 separate PCB
- Range Tested multiple times
- Taught Raellis and Arnold many things
 - How to range test
 - Configure the Xbees
 - How to look at the code
- Did more documentation on SCEL Wiki
- Have more knowledge on Xbee Networking
- Work on final paper





Future Work

- v4.0
 - Declare TX and RX pins in Relay code
 - Consult Firmware Team
 - Repopulate due to broken reset trace
 - Test v4.0
- v4.1
 - Populate
 - Program
 - o Test v4.1
- Conduct more Range Testing
- Experiment on the different XBee Network





Questions?







