



# Cranberry

**EE496 Final Presentation** 



Clyde Felix, Emily Kane, Emily Lum

#### **Overview**



- Motivation & Goals
- Overall Design
- Block Diagram
- Housing Design
- Power Budget and BOM
- Progress & Final Status
- Problems and Solutions
- Remaining Work & Future Improvements









- Improve hardware of first generation weatherbox
  - Add functionality
  - Lower cost
- Deploy Cranberry 4.1









- Populate & Deploy Cranberry v4.1
- Fix problems (Cranberry v4.1)
- Design Cranberry v4.2









- 2.25" X 2.25" stacked boards
- Top: Sensor Board
- Bottom: Main Board
  - o GPS and RTC





# **Block Diagram**



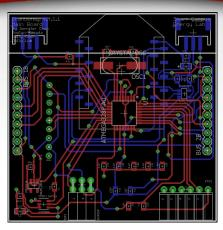


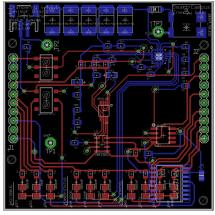
### **Progress**



- Finished populating Cranberry v4.1
  - One main board
  - Two sensor boards
- Deployed Cranberry v4.1
  - On roof for 3 days stopped transmitting
  - Currently fixing existing problems.
- Working on design for v4.2



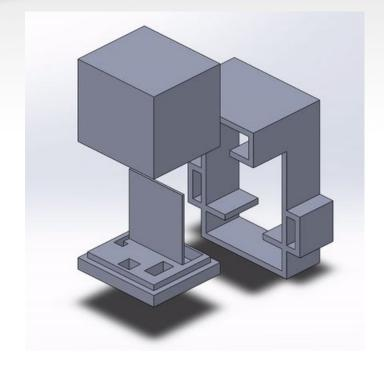








New housing design by the housing team







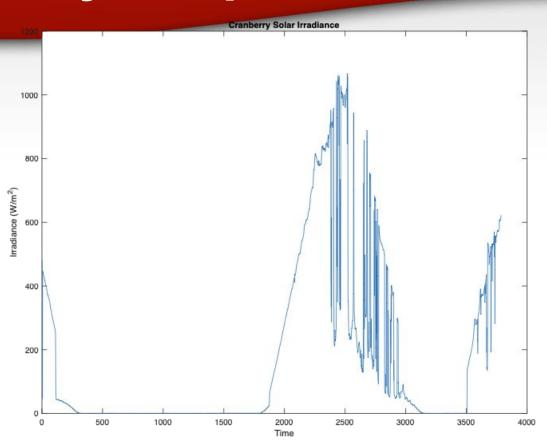


Device Name	Idle (mA)	Typical Current Draw (mA)	Max Current Draw (mA) 220.00	
XBee Transmit	15.00	205.00		
XBee Receive				
Barometer	0.01	0.01	0.01	
Humidity (HIH6031)	0.00	0.65	1.00	
V. Reg 3.3V (Main)		0.35	0.90	
V. Reg 3.3V (Xbee)		0.35	0.90	
Atmega 328P MCU	0.70	1.70	2.70	
Irradiance ADC	0.01	0.15	0.30	
Irradiance Op Amp		0.80	2.20	
Adafruit GPS (MTK3339)		20		
RTC (DS3231)	0.11		0.2	
Total Current Draw (mA)	15.83	229.01	228.21	
Supply Voltage (V)	3.30	3.30	3.30	
Total Power Consumption (mW)	52.23	755.72	753.08	



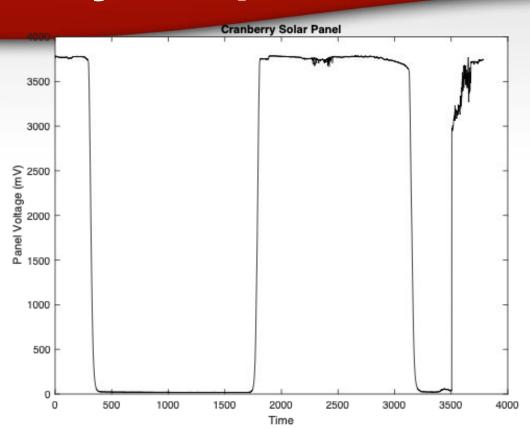


# **Cranberry Graph**





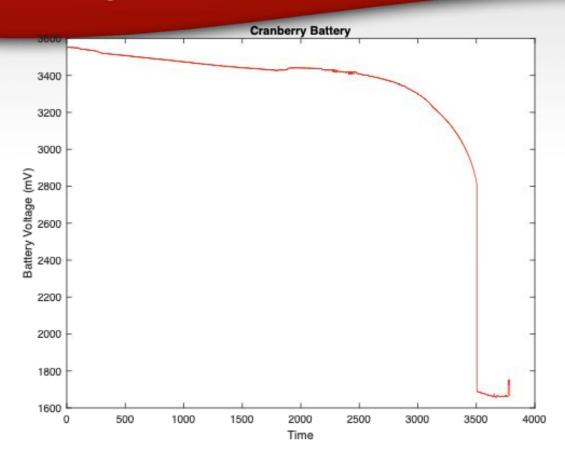
# **Cranberry Graph**







# **Cranberry Graph**







### **Bill of Materials**

#	Part Name	<b>Unit Cost</b>	Quantity	Sub-Total
1	Solar Irradiance Sensor	\$235.00	1	\$235.00
2	PCB Manufacturing Costs	\$30.00	2	\$60.00
3	6V Solar Panel	\$59.00	1	\$59.00
4	Solar Irradiance Leveling Plate	\$35.00	1	\$35.00
5	3.7V Lithium Ion battery	\$29.00	1	\$29.50
6	XBee Pro S2B	\$29.00	1	\$29.00
7	Humidity Sensor	\$15.13	1	\$15.13
8	Polarized 470 uF Decoupling Capacitors	\$2.26	5	\$11.30
9	External Temperature Sensor	\$9.95	1	\$9.95
10	Solar Irradiance ADC	\$6.51	1	\$6.51
11	Barometer Sensor	\$5.10	1	\$5.10
12	Status and Debugging LEDs	\$0.38	12	\$4.55
13	ATMEGA328P MCU	\$3.70	1	\$3.70
14	XBee Pin Headers	\$1.48	2	\$2.96
15	Polarized 2.2uF Decoupling Capacitors	\$0.69	4	\$2.76
16	Mechanical Sliding Switches	\$1.37	2	\$2.74
17	Miscellaneous Discrete Components			\$17.74
18	Adafruit Ultimate GPS Breakout	\$15.95	1	\$15.95
19	RTC Module	\$14.95	1	\$14.95
Cranberry v4.0 Total Cost				



#### **Previous Problems**

- Voltage regulator outputting 1.4V
  - ADC was soldered upside down
- Two failed deployments
  - XBee header was shorted
  - Battery was not charging
- Solar irradiance crimps were wrong size
  - Soldered wires directly to board





#### **Current Problems**


- Battery has not been charging
- XBee stops transmitting when solar panel voltage is above 6V



#### **Final Status**



- We have a populated v4.1 board
- Debugging v4.1 solar panel &
  XBee issue
- Designing v4.2
  - Clyde Main board
  - Kane Sensor board








### Remaining Work

- Fully deploy Cranberry v4.1 to the roof
- Debug more potential issues with v4.1







#### **Future Work**

- Finalize designing v4.2
  - Minimize size
  - Potential issues with v4.1
- Deploy v4.2
- Mass deploy







# Any Questions?

