Dashboard Critical Design Review






Presentation Overview

- Project Overview
- Overall Block Diagram
- Encountered Problems/Issues
- Team's Progress
- Future Tasks
- Timeline/Gantt Chart
- Questions

Project Overview





Project Overview

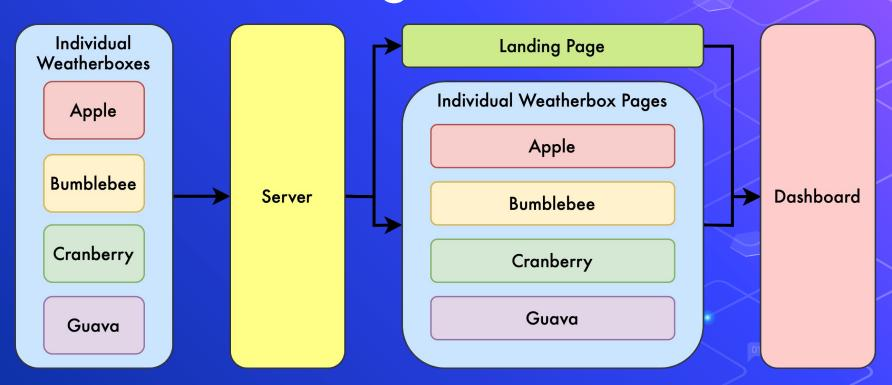
- Create Dashboard using ReactJS framework
- Develop back-end code to link to front-end code
- Present data from gateway correctly onto dashboard
- Deploy dashboard website to a server

Overall Block Diagram





Overall Block Diagram





Design Procedure

Design & Mockup

Generate Electronic Copy Create
Design
Document

Develop Minimum Viable Product

Re-evaluate
Design
Document

Encountered Problems



Encountered Problems since PDR

- Learning how gateway works
 - Took time to understand how to configure the database

÷

- Figure out how to connect everything
 - Front-end \rightarrow back-end \rightarrow server
 - Creating our own API for the dashboard
 - Learning PostgreSQL
- Time Delays: ...COVID-19

Team's Progress





Team's Progress

- Successfully accessed SCEL servers and database
 - Help with Kenny Luong (previous Dashboard member)
 - Firmware
- Researched how to create Backend
 - RESTful API to use with Dashboard
 - Found similar tutorials to assist with progress
- Finished creating API index.js and queries.js
 - index.js: connects API with dashboard app
 - queries.js: functions to query database to get node data





SCEL DASHBOARD

Home

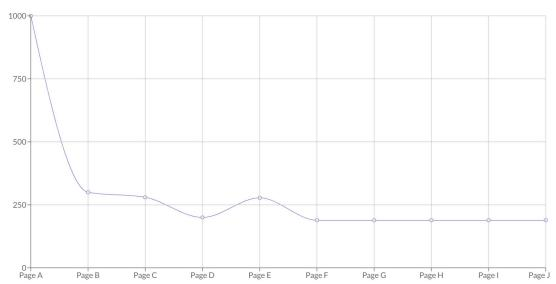
Apple

Bumblebee

Cranberry

Guava

SCEL Dashboard - Overview



1368
W/M²
AVERAGE SOLAR IRRADIANCE

78°F/ 26°C

1068 MB
AVERAGE PRESSURE

67%
AVERAGE HUMIDITY



SCEL DASHBOARD

Home

Apple

Bumblebee

Cranberry

Guava

1368 W/M² AVERAGE SOLAR IRRADIANCE

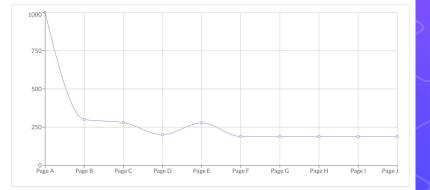
78°F/ 26°C

1068 MB

67% AVERAGE HUMIDITY

Apple Data

Last Updated: February 24, 2020 - 16:04









Future Tasks

- Get back on track -- adjusting to online academia
- Work more with Kenny
- Troubleshoot any problems with API data results
- Update dashboard to be dynamic website
 - Use data results to populate components
 - Fix any CSS/aesthetic issues
- Documentation for next Dashboard team
 - Include ways to deploy Dashboard



Gantt Chart (revised)



Questions?