

Team Mango CDR Presentation

EE296 "Drop Baby Drop"

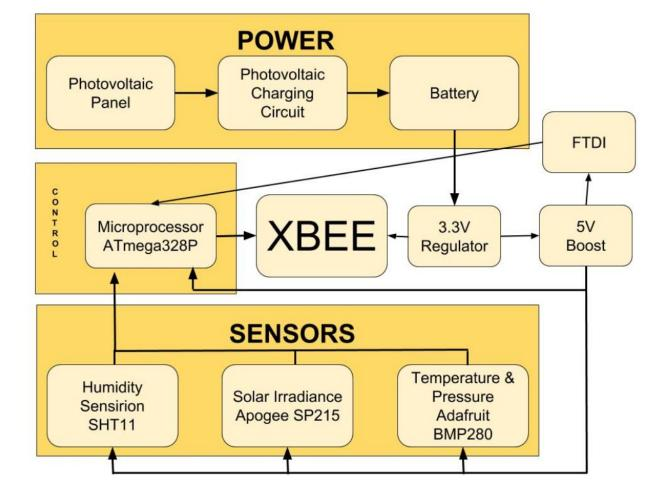


Overview

- Block Diagrams
- Schematic Overview
- Board Design
- Algorithm for code
- Housing Design
- Progress
- What's Left?
- Problems Encountered







Hardware Block Diagram



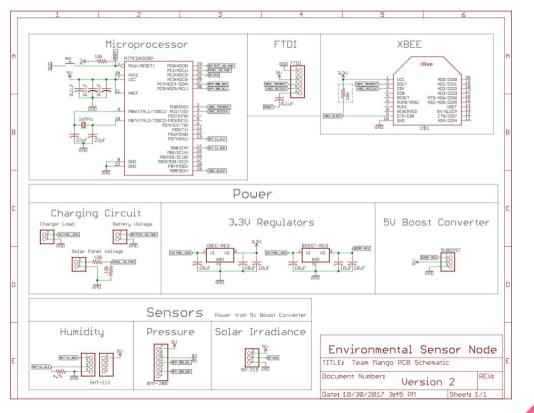


Weatherbox SP 215 SHT11 **BMP280** Convert to W/m² Microprocessor Loop every minute XBEE Gateway Computer

Software Block Diagram



Schematic

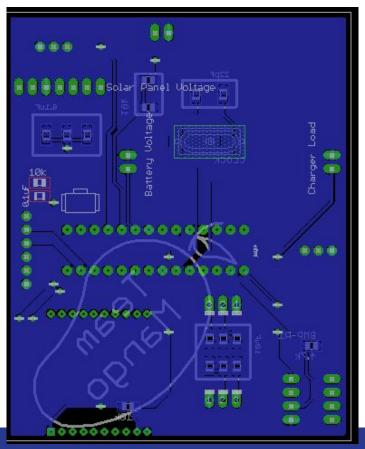









PCB Design







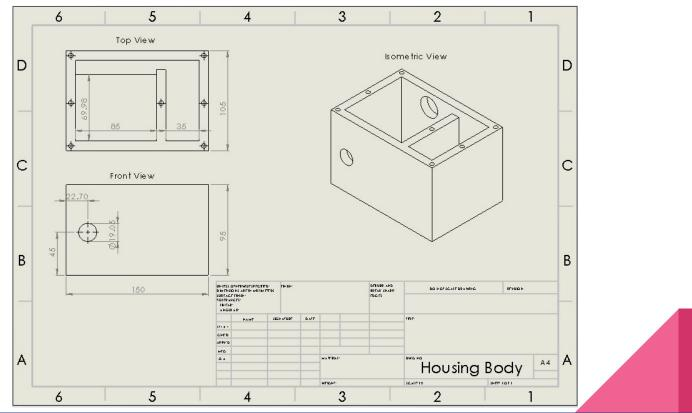
Programming Algorithm

While weatherbox is powered, loop every minute Read data from BMP280 If begin() is FALSE, then return ERROR Else, save temp (in °C) and pressure (in Pa) Read data from SHT11 If humidity is less than 0, then return ERROR Else, save temp (as percentage) Read data from SP-215 If voltage less than 0 or greater than 5, then return ERROR Else, convert voltage value into W/m^2 and save solar irradiance (in W/m^2) XBEE sends data to gateway





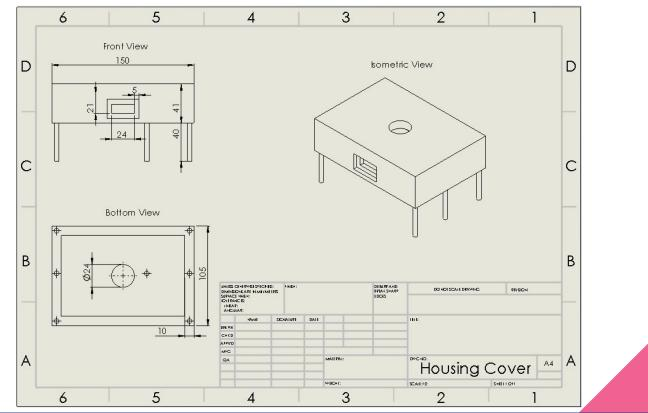
Housing Body Drawing



8



Housing Cover Drawing

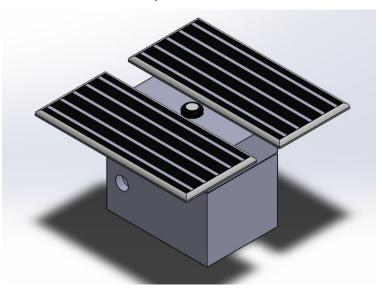


9

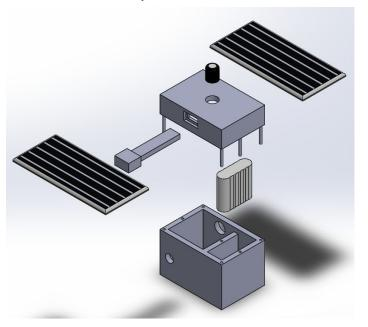


Housing Assembly Rendering

Collapsed View



Exploded View





Progress since PDR

- Finished our schematic
- Finished the board layout
- Ordered the PCB (11/9/17)
- Ron Ho fund
- Bread boarded the testing circuit
- Tested XBEE





What's Left

- Test Circuit
- DEBUG circuit and code for problems
- 3D Print housing and check fittings/functionality
- Assemble PCB
- Test final product





Problems Encountered

Workload

Schematic:

- Replaced most parts into pin headers
- Added 5v Boost Converter
- Remake on EAGLE v7.7

Board Design:

• 3.3v Regulator





Questions/Comments