

#### Acoustic Wind Sensor Proposal Presentation Advisor: Dr. Kuh

Creighton Chan • Jerry Wu • Scott Nishihara



# Summary



- 1. Motivation
- 2. Project Overview
- 3. Block Diagram
- 4. Current State of Project
- 5. Semester Goals
- 6. Approach
- 7. Schedule
- 8. Learning Expectations
- 9. Potential Problems

## Motivation



- Knowing the wind patterns (speed and direction) allows for predicting where buildings can be built so that there's natural ventilation
- Traditional wind sensors are large, have moving parts, and are generally expensive
- We want something that is small, has no moving parts, and is inexpensive to manufacture, something that can be integrated with the weatherbox




Some examples of traditional wind sensors

# **Project Overview**



**Objective:** To build a small, static, and inexpensive, wind sensor that is able to:

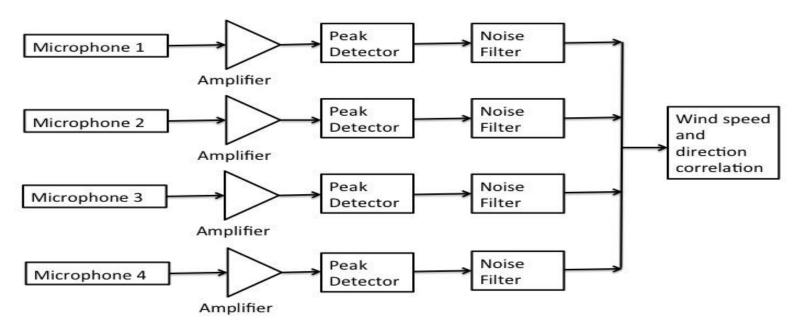
- Gather accurate data in real-time on wind speeds and directions using microphones and signal processing
- Be integrated into a weatherbox design



First iteration of the wind sensor using an Arduino and 4 omnidirectional microphones

## Block Diagram






Block diagram for the acoustic wind sensor

# **Current State of Project**



- Two revisions (Teensy and Arduino)
- Accurate readings with one microphone facing fan directly (skewed data when not direct)
- Have not been tested outdoors
- Discovered faulty traces on Teensy PCB



Testing the Teensy PCB, found some faulty traces

### Semester Goals



- Create a new board for Teensy
- Run tests and gather data
- Create an automated test bench in MATLAB for easier testing
- Design a housing



#### 7

Approach

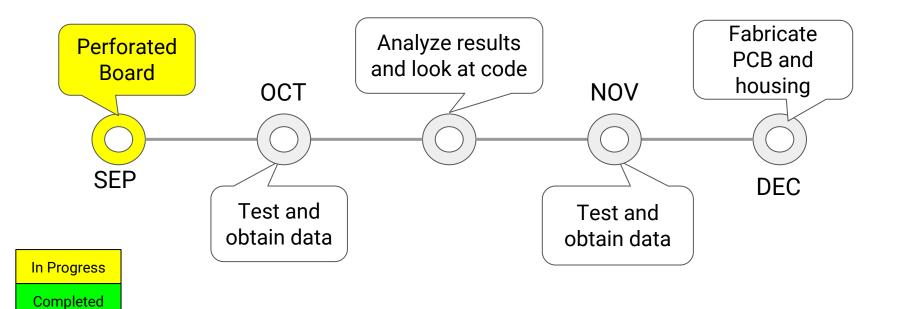


- Improve current platform (Teensy 3.2)
  - Faster processor (x4.5)+
  - "Simpler"
  - Refabricate existing Teensy PCB
- Conduct tests in different situations
  - Sensors at different angles to wind source
  - One sensor facing up
  - Putting a funnel around a sensor

### Schedule

Overdue



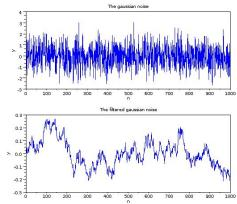


# Learning Expectations



- Arduino programming
- Digital and hardware-oriented filtering methods
- Automating data collection and tests (MATLAB testbench)
- Digital Signal Processing
- 3D Printing and Etching





## Problems



- Not "elegant"
- Code from the Arduino not working as it should on the Teensy
- Anemometer is difficult to work with



#### Questions?